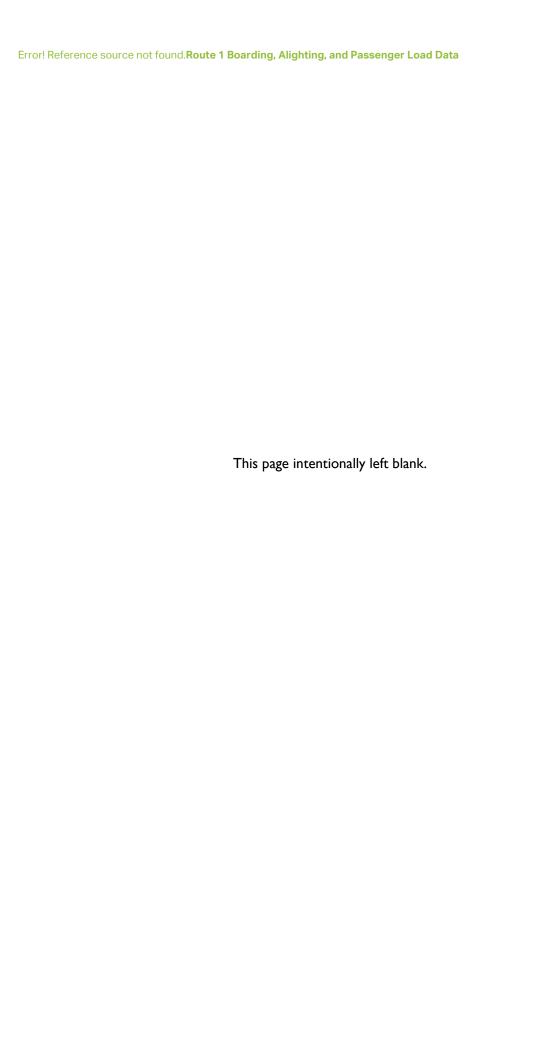
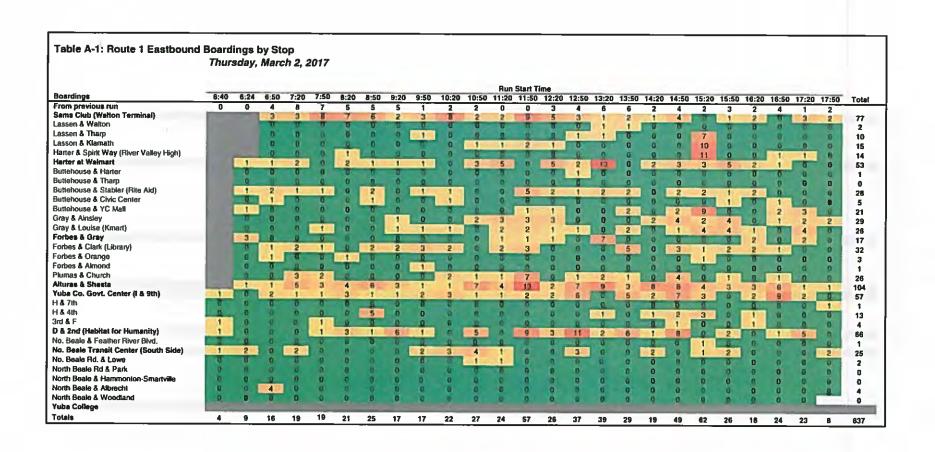
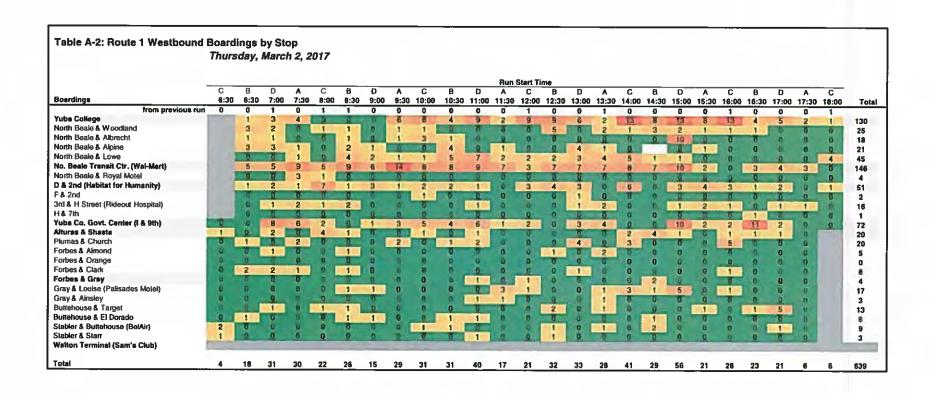
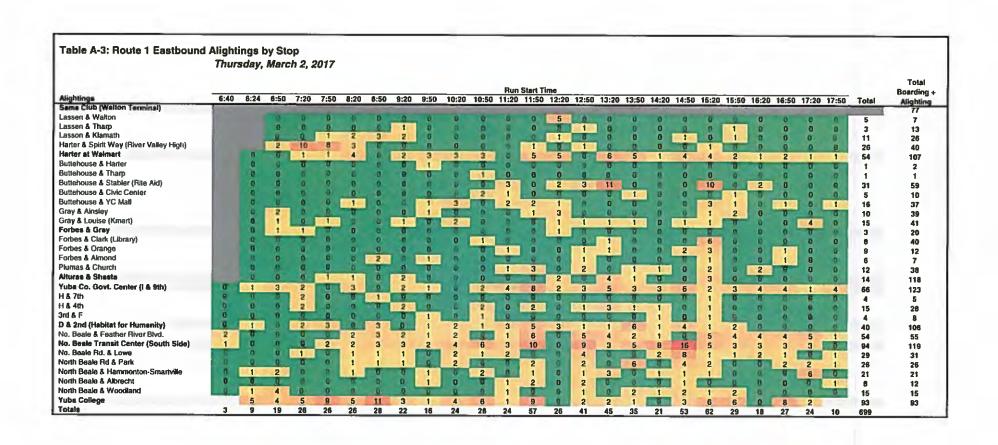
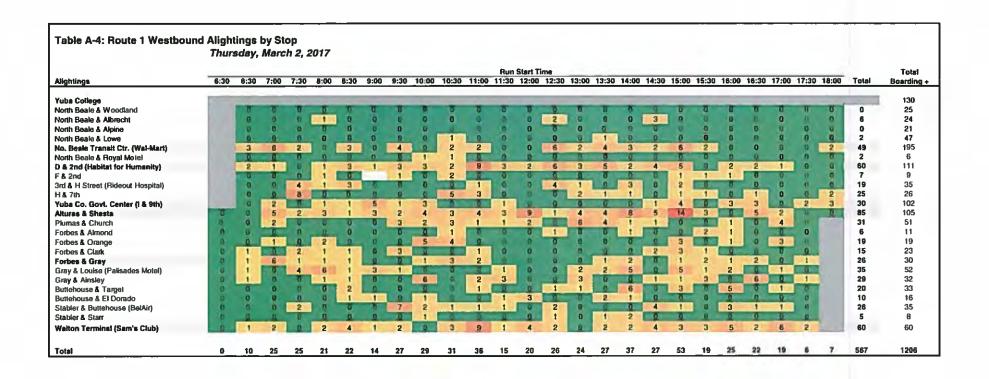
Appendix A | Route 1 Boarding, Alighting, and Passenger Load Data





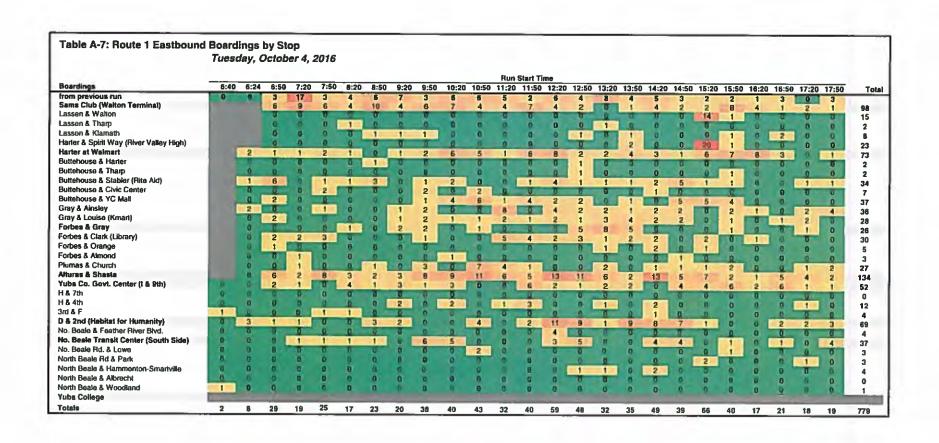


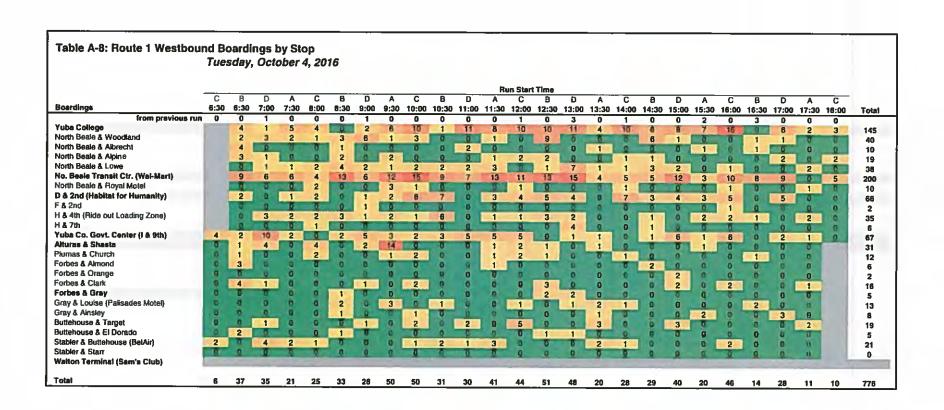


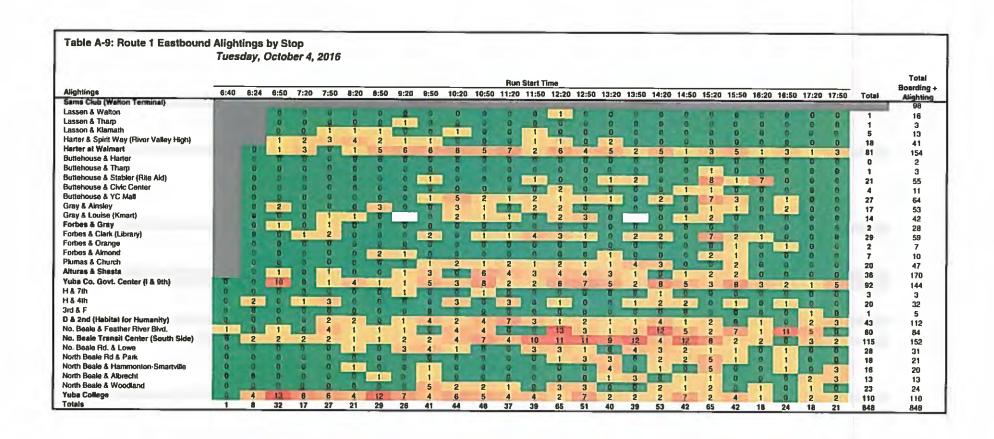



	6:40	6:24	6:50	7:20	7:50	8:20	8:50	9:20	9:50	10:20	10:50		Start T 11:50		12:50	13:20	13:50	14:20	14:50	15:20	15:50	16:20	16:50	17:20	17:50	Average	Pest
Sams Club (Walton Terminal)			7	11	15	12	-11	-		40		-														,	
assen & Walton			7	111	15	12	11	4	4	10	4	2	9	8		/	8	3	8	5	- 1	4	- 4	4	- 1	6.7	15
assen & Tharp			7	11	15	12	11	6			- 7	2 2	9	3	4	8	9	3	8	2	4	4	- 5	- 1	4	6.6	15
asson & Clamath			7	11	14	10	8	4	5	10		3		3	1	9	9	3	8	9	3	4	- 1	4	4	6.9	15
larter & Spirit Way (River Valley High)			5	STATE OF THE PERSON.	6	A	8	2	5	10	5		11	3	,	9	9	3	7	19	2	4	- 5	4	1	7.1	19
larter at Walmart			6	2	5	6	9	3	3	7	5	3	10	3	8	9	9	3	7	29	2	4	5	5	4	6.6	29
uttehouse & Harter			6	2	5	6	9	3	2		-		5			16	4	4	6	28	5	5	- 1	4	3	6.3	26
uttehouse & Tharp			6	2	5	6	9	3		7	5	8	_	3	9	16	4	4	6	28	5	5	- 4	4	3	6.3	28
uttehouse & Stabler (Rite Aid)		2	8	3					2	7	4		5	3	9	16	4	- 1	6	28	5	5	4	4	3	6.2	26
ultehouse & Stabler (Hite Ald) ultehouse & Chric Center			9	3	6	6	11	3	3	8	4	5	10	3	7	7	6	- 4	8	20	6	5	4	4	3	6.1	20
uttehouse & YC Mall		2	9	3		6	12	3		9	2	4	10	3	7	7	5	4	8	20	6	5	5	4	3	6.1	20
iray & Ainsley		3	7	3	6	5	12	-	2	6	2	2	9	3	7	7	7	4	10	26	5	5	6	7	2	6.3	26
		3			6	5	12	4	1	6	4	5	11	3	7	7	7	6	14	27	7	5	7	9	4	7,1	27
ray & Louise (Kmart)		6	6 5	3 2	6	5	12	- 4	2	5	4		13	3	7	6	В	6	14	30	11	6	7	9	4	7.5	30
orbes & Gray irbes & Clark (Library)	1	6	6	Street, or other Designation of the last o	6	5	12	4	2	5	4	8	14	3	7	13	8	6	14	30	11	В	7	11	4	8.1	30
		6	7		4	5 6	14	6	5	7	3	10	17	3	7	12	13	6	17	25	13	10	8	11	4	9.1	25
orbes & Orange orbes & Almond	b.				7	-	14	6	5		3	9	17	3	6	11	13	6	15	23	13	10	7	11	4	8.9	23
pices & Amond hurch & Plumas		6	7	4	,	6	12	6	5	7	3	9	17	3	5	11	13	6	15	22	13	10	6	11	4	8.7	22
Ruras & Sheste		7		- 10	9	6	12	6	5	9	4	9	21	3		13	13	5	19	20	14	8	7	11	4	9.3	21
	-		8	12	11	9	18	7	6	10	11	13	34	3	11	18	15	13	27	21	17	11	13	12	5	13.0	34
uba Co. Govt. Center (i & 9th)	1	6	4	11	12	9	19	6	7	13	10	10	28	3	14	13	17	12	28	22	14	9	18	13		12.1	28
a./III & 4 h		6	7	9	12	9	18	6	7	13	10	10	28	3	14	13	17	12	28	21	14	9	18	13	2	12.0	28
nd & F	2	6	7	7	12	9	23 23	4	6	13	8	10	26	3	13	11	16	12	30	23	14	10	18	13	2	11,9	30
& 2nd (Hebitet for Humanity)	3	5	7	5	11	12	23	10	6	13	11	10	26 30	3	13	11	16	-11	31	22	14	11	18	13	2	11.9	31
o. Beale & Feather River Blvd.	THE REAL PROPERTY.	5	7		11	10	18	8	5	9		6		3	23	12	16	11	35	21	14	11	19	18	2	13.0	35
o. Beale Transit Center (South Side)		7	7	2	11	8		5	5		11		24		18	8	14	10	35	17	10	7	15	13	1	10.8	35
o. Beale Rd, & Lowe	2.0	7	7	-	9	7	15		5	8	9	4	14	3	12	5	9	4	19	13	9	4	12	10	3	8.1	19
orth Beale Rd & Park	1	7	7		9		14	4		6	9	3	14	3	8	5	9	5	11	12	8	2	11	10	2	7.0	14
		6	5	- 2	9	6	13	3	5	4	9	3	12	3	6	5	3	2	7	10	8	2	9	8	4	6.0	13
orth Beale & Hammonton-Smartville orth Beale & Albrecht	100		9	6	9	5	13	3	4	1	7	3	111	3	5	2	3	1	6	9	8	2	9	2	1	5.1	13
		6		6	9		13	3	3	4	7	2	9	3	3	2	3		5	9	8	2	9	2	0	5.0	13
orth Beale & Woodland		5	5	6	9	5	13	3	3	- 4	7		9	3	2	2			3	8	6	2	9	2	0	4.4	13
uba College	_			_		- 0,00	-	RE I	2				0	3	_0_	-	. 0	9	0	5	CEU IN	2	ON BU	0	0	0.6	3
verage on Board Per Hour:	1.2	4.6	6.7	5.7	8.8	7.2	13.2	4.6	4.2	7.9	5.8	5.8	14.6	3.2	6.3	9.1	9.0	5.3	14.2	18.7	8.5	6.0	9.6	7.8	2.7		
Average on Board For the Entire Day:	7.8			Maxis	num Pa	assenge	rs On i	Board	at One T	ime:					35												

	inur	sday,	marc	n 2, 2	:017																						
												Run	Start Ti	me													
On Board	6:30	6:30	7:00	7:30	5:00	8:30	9:00	9:30	10:00	10:30	11:00	11:30	12:00	12:30	13:00	13:30	14:00	14:30	15:00	15:30	16:00	16:30	17:00	17:30	18:00	Average	
'uba College			4	4	T	-	U	6	8	4	9	2	10	9	6	3	13	8	13	8	14	4	5	2	2	6	
forth Beale & Woodland		4	6	4	2	2	0	7	9	4	9	2	10	14	6	5	14	11	15	9	15	5	5	2	2	7	
North Beale & Albrecht		5	7	4	1	3	0-	8	12	5	9	2	10	12	6	5	14	8	25	9	15	5	5	2	2	7	
North Beale & Alpine		B	10	5	1	5	1	8	12	9	9	3	10	12	10	- 6	14	8	25	10	15	5	5	2	2	8	
North Beale & Lowe		8	10	- 6	1	9	3	9	13	13	16	5	12	14	13	9	19	9	26	10	15	5	5	2	6	10	
No. Beale Transit Ctr. (Wal-Mart)		10	9	13	6	15	9	19	21	19	23	12	15	15	18	12	24	14	30	10	15	8	9	5	4	14	
North Beale & Royal Motel		10	9	16	7	15	9	19	20	18	23	12	15	15	18	12	24	14	30	10	15	A	9	5	4	14	
D & 2nd (Habitat for Humanity)		9	10	17	13	13	11	17	19	18	15	9	16	13	18	7	28	10	28	14	16	7	10	5	5	14	
F& 2nd		9	10	17	12	13	11	16	20	16	15	9	16	13	19	7	28	10	27	13	15	7	10	5	5	13	
3rd & H Street (Rideout Hospital)		9	11	15	12	12	11	16	20	16	15	9	16	9	19	9	25	10	26	15	16	7	11	6	. 5	13	
H & 7th		9	11	7	12	12	11	16	20	11	12	9	16	9	17	8	24	10	25	14	16	7	11	6	3	12	
Yuba Co. Govt. Center (I & 9th)	STREET, STREET, STREET,	9	17	13	13	11	7	18	22	15	18	9	18	9	20	12	24	9	31	16	15	15	13	4	8	14	
Alturas & Shasta	3.0	9	14	11	14	11	4	16	19	12	15	6	9	8	16	В	18	8	18	13	16	11	12	4	0	11	
Plumas & Church	1	10	12	13	14	11	4	15	17	10	16	5	7	8	14	4	20	7	18	13	20	11	В	4		11	
Forbes & Almond	1	10	13	13	14	12	4.	15	17	9	16	5	7	8	14	6	19	7	18	11	19	11	8	4		11	
Forbes & Orange	1	10	12	13	12	12	4	15	12	5	16	5	7	8	14	6	19	7	15	11	18	11	5	4		10	
Forbes & Clark	1	11	14	12	11	12	4	12	12	5	15	5	7	8	15	6	19	5	12	10	19	11	5	4		10	
Forbes & Gray	1	10	8	31	10	11	4	12	11	2	14	5	θ	8	15	5	17	7	11	8	18	9	5	3		9	
Gray & Louise (Palisades Motel)	3	9	8	7	4	11	2	11	11	2	14	7	9	8	13	4	15	8	11	7	17	9	4	3		В	
Gray & Ainsley	10.00	8	8	7	3	10	2	11	5	2	13	5	9	8	10	5	15	7	10	4	17	3	-4	2		7	
Buttehouse & Target	1	8	9	7	4	9	2	11	5	2	12	5	9	9	9	6	9	7	7	5	12	4	8	2		7	
Buttehouse & El Dorado	1	9	9	7	4	9	2	-11	4	3	13	4	6	9	9	4	8	В	7	5	12	4	В	2		7	
Stabler & Buttehouse (BelAir)	3	9	9	5	4	9	2	4	3	3	12	3	6	8	9	5	8	6	6	5	9	3	8	2		6	
Stabler & Starr	4	9	9	5	4	9	2	4	2	3	13	3	6	a	9	4	6	6	6	5	9	3	В	2	17	6	
Walton Terminal (Sam's Club)	4	8	7	5	2	5	1	2	2	0	4	2	2	6	9	2	4	2	3	2	4		2	0		3	
Average on Board Per Hour:	2	8	10	9	7	10	4	12	13		14	6	10	10	13	6	17	8	18	9	15	7	7	3	3		
Average on Board For the Entire Day:	9																Maximu On Boar		sengers r 31								









												Run	Start Ti	me													
	6:40	6:24	6:50	7:20	7:50	8:20	8:50	9:20	9;50	10:20	10:50				12:50	13:20	13:50	14:20	14:50	15:20	15:50	16:20	16:50	17:20	17:50	Average	Peal
ams Club (Walton Terminal)	-		9	26	9	В	16	11	9	13	10	9	- 9	10	6		-	9	5	-	10	5	-	-		8.7	26
assen & Walton			9	26	9	8	16	11	9	13	10	9	9	9	6		6		5	18	11	5	4	2		9.3	26
assen & Tharp			9	26	9	9	16	10	9	13	10	9	9	9	6	9	- 4	9	5	18	ii	5	7	2	7	9.4	26
asson & Klamath			9	26	Я	R	16	11	10	12	10	9	B	9	7	0	6	9	5	18	12	5	6	2	S 10	9.4	26
arter & Spirit Way (River Valley High)			8	24	5	4	14	10	В	12	10	9	7	В	,	7	8	9	5	38	13	5	6	2	3	9.7	38
rter at Walmart		1119111	8	22	7		9	5	5	12	10	3	11	10	-		10	7	5	41	15	12	6	1	2	9.7	41
ittehouse & Harter		2	8	22	7	7	10	5	5	12	to	3	11	10	6	7	10	7	5	41	15	12	6		2		
ittehouse & Tham		2	0	22	7		10	5	5	12	to	3	11	10	7	7	10	7	5	40	16	12	6		2	9.1	41
ittehouse & Stabler (Rite Aid)		3	14	22	В	5	13	5	5	14	10	3	11	14	В		0	9	10	33	16	5	6	2	3	9.1	40
Ittehouse & Civic Center		3	14	22	10	5	13	5	7	14	12	3	11	12	8	7	0	10	9	32	16	5	6	2	3	9.7 9.8	33
Ittehouse & YC Mall		3	16	22	10	5	13	5	7	13	16	3	13	13	9	3	10	В	14	30	17	5	5	2	3		32
ay & Ainsley		5	14	22	11	5	10	6	9	10	15	11	11	15	11	5	11	10	16	29	18	6	3	4	7	10.2	30
ay & Louise (Kmart)		5	16	22	10	A TO	10	7	11	9	15	12	12	15	9	9	15	12	17	27	19	6	3	6	7	11.0	29
rbes & Gray		5	15	22	9	-5	10	9	13	9	16	12	12	15	14	16	20	12	17	27	20	6		7	7	11.6	27
rbes & Clark (Library)		5	17	23	10	- 5	10	9	12	9	15	16	12	14	16	17	20	12	17	22	18	6	7	7	7	12.6	27
orbes & Orange		5	18	23	10	5	10	9	12	9	15	16	12	14	16	18	20	14	17	23	17	6	3	7	7	12.6	23
orbes & Almond		5	18	24	10	5	А	8	12	10	15	16	12	14	16	17	20	14	18	21	16	6	3	7	7	12.8	23
burch & Plumas		5	18	25	10	5	0	8	14	B	21	18	12	12	15	18	16	12	19		16	6	3	8		12.6	24
turas & Shesta	100	5	23	27	17	A	11	10	19	17	26	20	14	21	22	21	17	25	23	22	16	7			9	12.9	25
uba Co. Govt. Center (I & 9th)	10000	5	15	28	16		11	12	15	17	18	18	18	17	16	18	17	17	22	28	14	6	8	12	11	17.0	27
& 7th	ä	5	15	28	16		ii	11	15	17	17	18	18	17	16	18	17	16	22	28		6	12	12	7	14.7	28
& 4th	0	3	15	27	13		ii	13	15	16	17	16	21	16	16	19	16	16	20	28	14	6	12	12	7	14.6	28
d & F		3	15	27	14		11	13	15	16	17	16	21	16	16	19	16	17	20	28	13	6	11	13	7	14.2	28
& 2nd (Hebitet for Humanity)		6	16	28	12	7	14	14	11	14	17	9	20	26	23	19	24	21	26	27	13		11	12	7	14.4	28
. Beale & Feather River Blvd.		6	15	28	8	6	13	13	11	10	13	9	20	17	20	18	21	9	21	25	6	4	2	12	7	15.4	28
. Beale Transit Center (South Side)	0	100	13	27	7	6	13	11	15	11	6	5	10	9	14	0	9	9	13	17	5	2	3	-		12.4	28
. Beale Rd. & Lowe	0		13	27	7	5	13	В	11	10	B	5	7	6	13	9	£		11	16	5	2	3	10.7	9	9.2	27
orth Beale Rd & Park	0-		13	27	7	5	13	8	11	10	Я	5	7	6	10	6	5	0	11	13	4	2	-		9	8.2	27
rth Beale & Hammonion-Smartville	0		13	27	7	4	13	B	10	10	9	5	7	6	11	3	2	2	9			2	100	5	9	7.6	27
rth Beale & Albrecht	0		13	27	7		12	8	9	to	8	5	7	5	11	2	9	5	B	0	4		0	5	6	7.2	27
orth Beale & Woodland			13	27	7		12	8	A	A	G G	3	7	9	H H	2	2	3	5	-	4	2	B	3	3	6.6	27
iba College	1000		10	61	-	-	12	0	-	0	0		- 1	6	0	-	2	3	- 8	5	4			2	3	5.8	27

	Tues	day,	Octo	ber 4	1, 201	6																					
													ın Start	4													
On Board	6:30	6:30	7:00	7:30	8:00	8:30	9:00	9:30		10:30	11:00	11:30	12:00	12:30	13:00	13:30	14:00	14:30	15:00	15:30	16:00	16:30	17:00	17:30	18:00	O Average	Peak
/uba College Vorth Beale & Woodland		4	2	5	100	0	3	6	10	1	11	8	11	10	14	54 51	11	6	8	9	16	3	6	2	3	7	16
vonn beale & Woodland √orth Beale & Albrecht		6	5	7	5	3	9	7	12	1	11	9	11	19	14	4	11	12	9	9	14	4	7	2	3	8	19
North Beale & Aloine		10	5	7	1		9		12	1	13	9	11	17	14	5	11	9	9	10	14	5	7	2	3	8	17
Vorth Beale & Lowe		13	0		4	6	9	9	12	1	12	10	13	18	14	5	11	10	9	10	14	5	9	2	5	9	18
io. Beale Transit Ctr. (Wal-Mart)		13 15	9	8	6 10	10	11	10	14	3	14	13	13	16	21	6	12	12	11	10	14	5	9	4	5	10	21
Vorth Beale & Royal Motel		15	9	12	12	16	14	19	26	12	20	23	22	23	33	В	15	15	20	9	20	10	15	3	8	16	33
a 2nd (Hebitat for Humanity)		12	7	10	14	16 15	14	22	27	11	20	23	22	22	33	8	16	15	20	9	21	9	12	4	8	16	33
& 2nd (Habital for Hollanity)							10	18	31	17	17	23	19	24	26	3	22	12	22	12	20	В	15	4	6	15	31
1 & 4th (Filde out Loading Zone)		12	10	10	14	15	11	18	30	17	17	23	19	23	26	3	22	12	22	12	21	8	15	4	6	15	30
t & 7th		12 12	10	12	16 15	15 15	10	19 17	28	22	17	23	20	25	28	2	21	11	22	13	23	9	15	5	8	16	28
fuba Co. Govt. Center (I & 9th)	4	14	10 20	10	10	13	15	17	28 28	22	17 19	23	20	25	32	2	20	11	20	13	23	9	15	5	8	16	32
Uluras & Shests	3	12	20	10	17	10	14	25	20	24 18	12	27 22	24	25 22	30	3	19	12	25	14	25	9	17	5	4 5	17	30
Plumas & Church	2	13	19	6	18	9	14	25	15	16	12	23	21 21	21	22 17	3	19 19	8	14	13	18	6	14	4	10	14	25
orbes & Almond	2	16	19	5	18	9	14	25	15	15	11	24	20	20	17	3	19	9	13 13	10	15 15	7	12	3		13	25
orbes & Orange	2	16	15	5	18	9	14	25	13	15	11	21	20	20	17	3	18	9	14	10	15	7	11	3		13	25
orbes & Clark	2	20	15	5	17	7	14	23	12	13	11	14	17	23	17	1	17	7	15	10	16	5	9	4		13	25
orbes & Grav	2	18	11	5	17	8	13	23	12	13	10	14	17	25	19	4	15	7	13	7	15	2	9	85 M		12 12	23 25
Sray & Louise (Palisades Motel)	2	17	8	5	15	10	9	25	10	12	10	10	16	19	20	3	15	7	10	3	14	2	9			11	25 25
Gray & Ainsley	2	17	6	5	12	11	8	25	9	12	10	A	11	18	18	A.	15	5	9	5	13	2	6			10	25 25
Suttehouse & Target	2	17	7	4	12	11	6	13	10	7	9	8	12	18	18	4	12	5	12	3	12	2	6	8		9	18
Suttehouse & El Dorado	2	19	7	3	12	12	6	12	9	7	9	B	11	18	18		12	5	10	3	8	2	6	8		9	19
Stabler & Buttehouse (BetAir)	3	17	9	4	13	11	4	11	7	B	7	7	11	15	17	6	12	3	10	3	4	100	8	E		8	17
Stabler & Starr	3	17	9	4	13	8	4	9	7	8	7	7	10	14	17	6	12	3	10	2	4	1	6	320		R	17
Valton Terminal (Sam's Club)	3	17	3	4	9	7	3	6	3	5	4	6	2	7	3	5	10	3	2	-	2	0	3	2		5	17
verage on Board	2	14	10	7	12	10	10	17	16	11	12	15	16	19	20	A	15	9	14		15	-	10	4	5	-	"